MICRO BLADE & BEAM SOCKET & HEADER





SS4 Mates: ST4

ST4 Mates:

SPECIFICATIONS

Insulator Material: Contact Material: Phosphor Bronze
Plating: Au or Sn over 50 μ" (1.27 μm) Ni **Operating Temp Range:** -55 °C to +125 °C **Current Rating:** 1.6 A per pin (2 pins powered)

PROCESSING

Lead-Free Solderable: SMT Lead Coplanarity: (0.10 mm) .004" max



POSITIONS PER ROW

–10, –20,

-30, -40, -50

STYLE

-3.00 $= 3.00 \, \text{mm}$

-3.50 $= 3.50 \, \text{mm}$ **PLATING OPTION**

= 10 µ" (0.25 µm) Gold on contact, Matte Tin

on tail

K

-K = (3.50 mm) .138" DIA

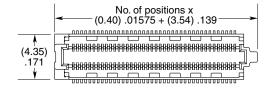
(Required in

Polyimide Film Pick & Place Pad "X"R

(Required in callout)

-TR = Tape & Reel

-FR = Full Reel Tape & Reel (must order max quantity per reel; contact Samtec for quantity breaks)







Б

LEAD STYLE	A	В
-3.00	(2.85) .112	(3.50) .138
-3.50	(3.35)	(4.00) .157

MATED HEIGHT * SS4 LEAD STYLE

514	334 LEAD STILE		
LEAD STYLE	-3.00	-3.50	
-1.00	(4.00 mm) .157"	(4.50 mm) .177"	
-1.50	(4.50 mm) .177"	(5.00 mm) .197"	
-2.50	(5.50 mm) .217"	(6.00 mm) .236"	

*Processing conditions will affect mated height.

POSITIONS

-10, -20, -30, -40, -50

-1.50= 1.50 mm -2.50

-1.00

= 1.00 mm

 $= 2.50 \, \text{mm}$

= 10 µ" (0.25 µm) Gold on contact, Matte Tin

PLATING

OPTION

on tail

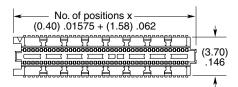
(Required in callout)

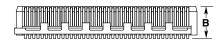
= Pick & Place Pad (Required in callout)

"X"R

-TR = Tape & Reel

-FR = Full Reel Tape & Reel (must order max. quantity per reel; contact Samtec for quantity breaks)







LEAD STYLE	A	В
-1.00	(1.00) .039	(3.08)
-1.50	(1.50) .059	(3.58) .141
-2.50	(2.50) .098	(4.58) .180

Note:

Some lengths, styles and options are non-standard, non-returnable.