



# (0.80 mm) .0315" PITCH • MICRO TIGER EYE™ SOCKET AND HEADER



**SEMS** Slim Socket

> **TEM** Header

**TEMS** Slim Header

## **NO. PINS PER ROW**

05, 10, 15, 20, 25 (SEM, SEMS, TEM, TEMS only)

30, 35, 40, 45, 50 (SEM/TEM only) (Standard sizes)

#### **STACK** 02 HEIGHT

-03.0 = 6 mm Stack Height (-03.0 required for SEM/SEMS Series)

-04.0= 7 mm Stack Height (TEM/TEMS only)

-07.0= 10 mmStack Height (TEM/TEMS only)

## -FG = Gold Flash

**PLATING** 

OPTION

**-G** = 10 μ" (0.25 µm) Gold on contact, Gold Flash on tail

-H  $= 30 \mu$ " (0.76 µm) Gold on contact, Gold Flash on tail

### Leave blank for SEMS/TEMS

**OPTIONS** 

-A = Alignment Pin (Not available with -LC or -WT)

-LC = Locking Clip (Not available with -A or -WT) (Manual placement required)

-WT = Weld Tab (Not available with -A or -LC)

# OTHER OPTIONS

-K = (3.50 mm) .138" DIA Polyimide film Pick & Place Pad (Required for SEMS)

= (5.50 mm) .217" DIA Polyimide film Pick & Place Pad (Required for TEMS)

> -TR = Tape & Reel (Required for SEMS/TEMS)

-FR = Full Reel Tape & Reel (must order max. quantity per reel; contact Samtec for quantity breaks)

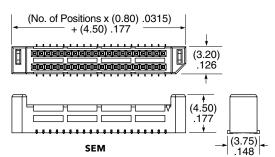
# **SEM**

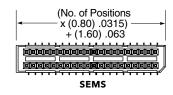
**Board Mates:** TEM

# **SEMS**

**Board Mates:** 





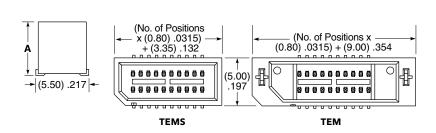


View complete specifications at: samtec.com?SEM & samtec.com?SEMS

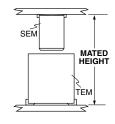
### TEM **Board Mates:** SEM, SEML

TEMS **Board Mates: SEMS** 





MATED HEIGHTS		
STACK HEIGHT	Α	MATED HEIGHT*
-03.0	(5.610) .2209	6 mm
-04.0	(6.610) .2602	7 mm
-07.0	(9.610) .3783	10 mm



### Note: Some lengths, styles and options are non-standard, non-returnable.

<sup>\*</sup>Processing conditions will affect mated height.