

3.2 A m P s



(1.27 mm) .050" PITCH • SMT/THROUGH-HOLE SOCKET

SERIES — 1 NO. PINS PER ROW

SFM = Standard

SFML = Locking

03, 04, 06, 08 (SFM only)

05, 07, 10, 15, 20, 25, 30, 35, 40, 45, 50 (Standard sizes)

(Surface Mount) (Through-hole)

LEAD STYLE

-02
= Tiger Eye[™] Contact (BeCu)

-L2
= Low Insertion Force

-01, -03
= Tiger Eye[™] Contact (BeCu)

-L1, -L3
= Low Insertion Force

LITE Contact

(Phosphor

Bronze)

= Low Insertion
Force
Tiger Eye™
Contact (BeCu)

-T2
= Tiger Eye™
= Tiger Eye™
= Tiger Eye™
= Tiger Eye™

-T1 = Tiger Eye™ LITE Contact (Phosphor Bronze) PLATING OPTION

-L = 10 μ" (0.25 μm) Gold on contact, Matte Tin on tail (Call Samtec for E.L.P.[™] plating option) **-S** = Single Row

ROW

OPTION

(SFM only)

-D

= Double Row

-SH
= Single
Horizontal
(05 thru 30
positions only)
(SFM only)
(Lead style
-02 only)

-DH
= Double
Horizontal
(05 thru 30
positions only)
(SFM only)
(Lead style
-02 only)

Specify only –A, –LC or –DS (Not available with –DH, –SH)

-A = Alignment Pin

-LC = Locking Clip (Manual placement required)

-DS
= Dual Screw
Down for
(1.60 mm) .062"
PCB (05 thru 40
positions only)
(Lead styles -01, -02 & -03 only)
(Requires -D
row option)
(Not available wit

row option)
(Not available with
SFML) (Mates with
TFM-DS option)
(Not available
with -A, -LC,
-K, -P, -XR)

Specify only –K or –P (Lead styles –02, –L2, –T2 only)

OPTIONS

-K

= Polyimide film Pick & Place Pad (Not available with -DH, -SH)

> **-P** = Plastic Pick

& Place Pad (Not available with –DH, –SH)

Specify –TR or –FR last; Required for –DH & –SH. (Lead styles –02, –L2 & –T2 only)

> **-TR** = Tape & Reel

-FR
= Full Reel
Tape & Reel
(must order max.
quantity per reel;
contact Samtec
for quantity
breaks)

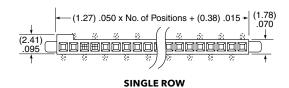
SFM Board Mates: TFM

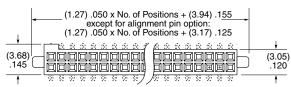
Cable Mates: TFSD, TFSS

SFML Board Mates:

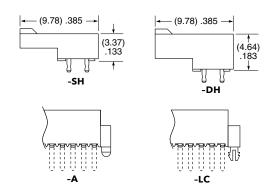
TFML

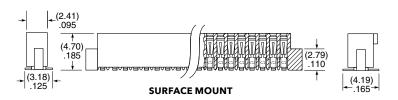


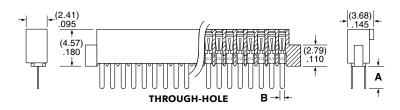




DOUBLE ROW







(3.68) 145 16 17 (1.78) 17 17 18 19 19 19 19 19 19 19 19 19 19		(8.50) .335
	-DS	

LEAD STYLE	Α	В
-01, -L1, -T1	(3.05) .120	(0.51) .020
-03, -L3	(1.91) .075	(0.41) .016

Note:Some lengths, styles and options are non-standard, non-returnable.

View complete specifications at: samtec.com?SFM & samtec.com?SFML