# 50 $\Omega$ SMA TO 6 GHz

SMA Cable Assemblies RF174, RF178, RF316, RS316, RF058	SERIES		ND 2 NECTOR	OVERALL LENGTH
	<b>RF174</b> = RG 174 Cable	<b>-01SP1</b> = SMA Straight Plug		-"XXXXX" Overall Length in millimeters
	<b>RF178</b> = RG 178 Cable (-01BJ1 & -01BR1 only)	<b>-01RP1</b> = SMA Right-angle Plug		-0100 (100 mm) 3.94" minimum
	<b>RF316</b> = RG 316 Cable, Single Braid Shield	<b>-01BJ1</b> = SMA Straight Bulkhead J		5.74 mininum
Game	<b>RS316</b> = RG 316 Cable, Double Shield	<b>-01SB1</b> = Straight Bulkhead Jack, Se	aled	
	(-01SP1 & -01BJ1 only) <b>RF058</b>	<b>-01SR1</b> = Straight Bulkhead Jack, Sealed, Rev	ersed Polarity	
	= RG 58 Cable, (-01SP1, -01BJ1 & 01SB1 only)	- <b>01BR1</b> = Straight Bulkhead Jack, Reverse	d Polarity	
		-01PN1 = 4-Hole Panel Mount Jac	k	
		ALSO AVAILABLE		
		50 Ω: MCX, MMCX, SMB, BNC, N Type = RF174, RF178, RF3		
		50 Ω: MCX, MMCX, BNC, TNC =	RS316	
		50 Ω: TNC = RF058		
<b>SMA Cable Connectors</b> SMA-CA	SMA GENDER TYPE	PLATING ORIENTATIO	N <b>—</b> TERMIN	ATION
	-J -C = Jack = Cable -C4	-H -ST = $30 \mu'' (0.76 \mu m)$ = Straight Gold center contact, $3 \mu'' (0.08 \mu m)$ Gold outer contact	<b>-BH1</b> = Bulkhead RG 174 / 316 Cable	<b>-BH1S</b> = Bulkhead RG 316 Cable, Double Shield
	= Cable		-BH2	-B10
	4-Mounting Screws (–PN1 only)	(N/A with –BH1S)	= Bulkhead RG 178 Cable	= Bulkhead RG 58 Cable
C	Screws		= Bulkhead	RG 58 Cable -PN1 = 4-Hole Panel Mount

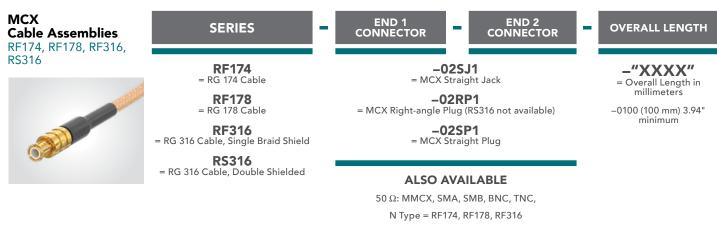
GENDER TYPE PLATING ORIENTATION TERMINATION SMA -Η = 30 μ" (0.76 μm) Gold center contact, 3 μ" (0.08 μm) Gold outer contact (-CA1, -C10 only) **-C** = Cable **-CA1** = RG 174 / 316 Cable -P -ST = Plug = Straight -**C10** = RG 58 Cable (-ST only) **-RA** = Right-angle (8.40) .331 **-HF** = 30 μ" (0.76 μm) Gold center contact, 3 μ" (0.08 μm) Gold outer contact (-CA1S only) -CA1S = RG 316 Double Shielded Cable (-ST only) 0 SMA **Board Connectors** (8.00) .315 Hex. See page 145 for Supplied with pins, washers, nuts and ferrules. See website for dimensions. -ST-C10 Board Connectors

samtec.com/SMA

Unless otherwise approved in writing by Samtec, all parts and components are designed and built according to Samtec's specifications which are subject to change without notice.



# **50** Ω MCX TO 6 GHz



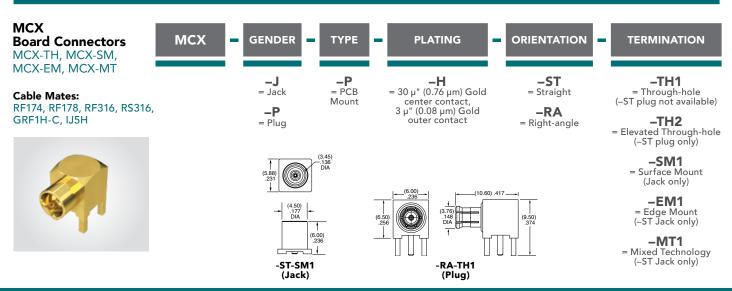
50 Ω: MMCX, SMA, BNC, TNC = RS316

## MCX Cable Connectors MCX-CA



Supplied with pins and ferrules. See website for dimensions.

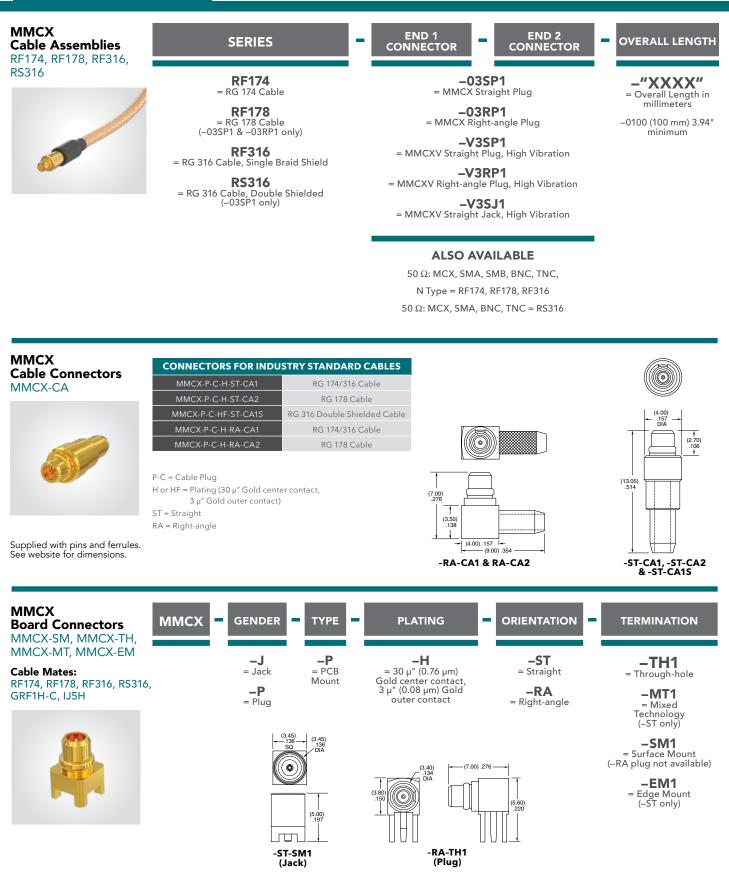
CONNECTORS FOR IND MCX-J-C-H-ST-CA1	USTRY STANDARD CABLES RG 174/316 Cable	
MCX-J-C-H-ST-CA2	RG 178 Cable	(5.00) .197 SQ (1.6) SQ (1.6) .146 J DIA 1
MCX-J-C-HF-ST-CA1S	RG 316 Double Shielded Cable	
MCX-P-C-H-ST-CA1	RG 174/316 Cable	
MCX-P-C-H-ST-CA2	RG 178 Cable	
MCX-P-C-HF-ST-CA1S	RG 316 Double Shielded Cable	
MCX-P-C-H-RA-CA1	RG 174/316 Cable	-RA
MCX-P-C-H-RA-CA2	RG 178 Cable	(4.80) 
P-C = Cable Plug J-C = Cable Jack H or HF = Plating (30 μ" Gold center c 3 μ" Gold outer contact)	TYPE (-RA) A B   ontact, -P-CA1 (7.78) .306 (9.50) .374   -P-CA2 (8.58) .338 10.00) .394	(1.7) (1.7) -P-ST
ST = Straight RA = Right-angle	TYPE (-ST) E F   -J-CA1 (4.50).177 (15.50).610   -J-CA2 (4.78).188 (15.00).591   -J-CA1S (4.50).177 (15.50).610	



samtec.com/MCX

J-ST

## 50 Ω MMCX TO 6 GHz



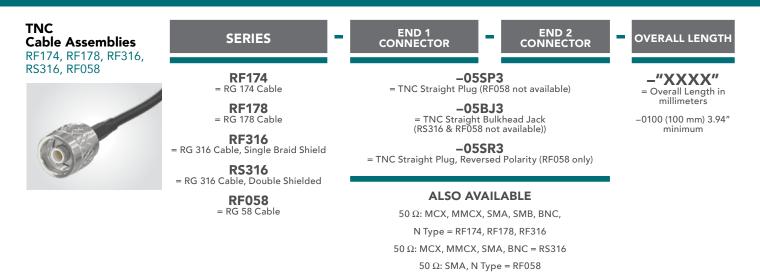
#### samtec.com/MMCX

#### F-221 (Rev 01MAY21)

Unless otherwise approved in writing by Samtec, all parts and components are designed and built according to Samtec's specifications which are subject to change without notice.



# 50 $\Omega$ TNC TO 6 GHz



## TNC Cable Connectors TNC-CA



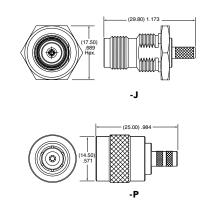
Supplied with pins, washers, nuts and ferrules. See website for dimensions.

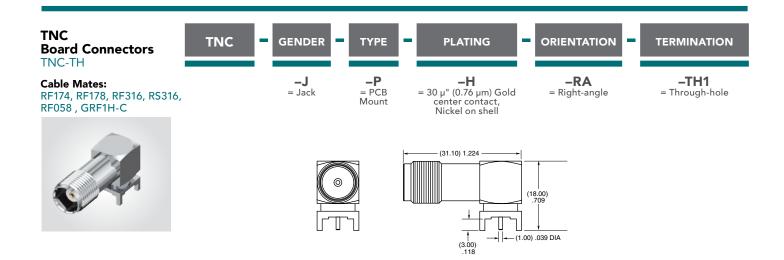
# CONNECTORS FOR INDUSTRY STANDARD CABLES

TNC-P-C-GN-ST-CA1	RG 174/316 Cable	
TNC-P-C-GN-ST-CA2	RG 178 Cable	
TNC-P-C-GN-SR-C10	RG 58 Cable	
TNC-J-C-GN-ST-BH1	RG 174/316 Cable, Bulkhead	
TNC-J-C-GN-ST-BH2	RG 178 Cable, Bulkhead	
P-C = Cable Plug		

J-C = Cable Jack

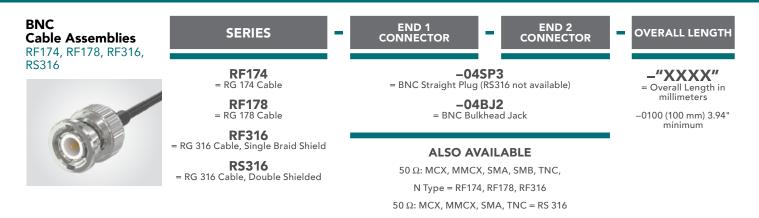
- $GN = Plating (10 \mu'' Gold on contact, Nickel on body)$
- ST = Straight
- SR = Straight Reverse Polarity





#### samtec.com/TNC

## 50 $\Omega$ BNC TO 4 GHz



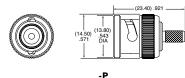
## BNC Cable Connectors BNC5-CA

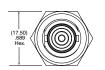


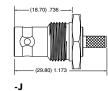
Supplied with pins, washers, nuts, gaskets and ferrules. See website for dimensions.

CONNECTORS FOR INDUSTRY STANDARD CABLES		
BNC5-P-C-GN-ST-CA1	RG 174/316 Cable	
BNC5-P-C-GN-ST-CA2	RG 178 Cable	
BNC5-J-C-GN-ST-BH1	RG 174/316 Cable, Bulkhead	
BNC5-J-C-GN-ST-BH2	RG 178 Cable, Bulkhead	
BNC5-J-C-GN-ST-BH1S	RG 316 Double Shielded Cable, Bulkhead	

P-C = Cable Plug J-C = Cable Jack GN = Plating (10 µ" Gold on contact, Nickel on body) ST = Straight



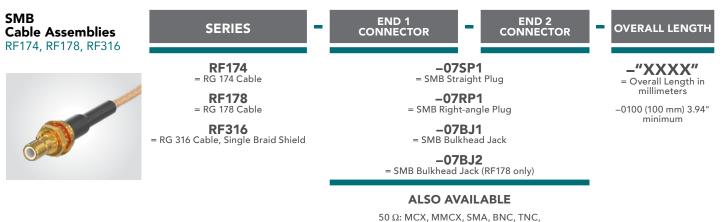




samtec.com/BNC



## 50 $\Omega$ SMB TO 4 GHz



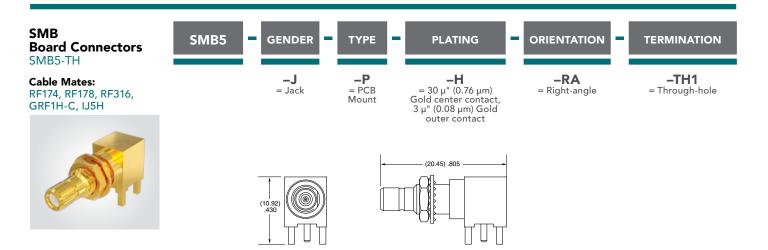
50 Ω: MCX, MMCX, SMA, BNC, TNC, N Type = RF174, RF178, RF316

SMB Cable Connectors SMB5-CA



Supplied with pins, washers, nuts and ferrules. See website for dimensions.

3 µ° Gold on outer contact) ST = Straight RA = Right-angle		(7.00) (7.0
P-C = Cable Plug J-C = Cable Jack H = Plating (30 μ″ Gold center cont.	act	- (4.36) .172J-ST-BH1
SMB5-J-C-H-ST-BH1	RG 316 Cable, Bulkhead	
SMB5-J-C-H-ST-CA2	RG 178 Cable	(18.00) .709
SMB5-P-C-H-RA-CA1	RG 174/316 Cable	- <b>P-ST</b>
SMB5-P-C-H-ST-CA1	RG 174/316 Cable	(6.35) 250 DIA



samtec.com/SMB