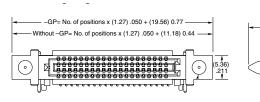


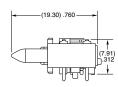
(1.27 mm) .050" PITCH • RIGHT-ANGLE & GUIDE POST

POSITIONS PER ROW PLATING OPTION NO. OF ROWS **SERIES** 01 "X"R **OPTIONS** TYPE -20 -04 -GP **SEAM** _1 -TR = 10 μ" (0.25 μm) Tape & Reel Right-Angle Terminal Tin/Lead = Guide Post/Hole -30 Gold on contact -06 Alloy Solder area, Matte Tin on Charge -K -FR **SEAF** solder tail -40 -08 Polyimide Film -2 Pick & Place Pad = Full Reel Right-Angle **-S** = 30 μ" (0.76 μm) Gold on contact area, Matte Tin on = Lead-Free Tape & -50 -10 Socket Solder Charge Reel (must -LP order max. Latch Post -08 & -10 quantity per (Available with Row options solder tail reel; contact SEAF in -06 Row with 30 positions require Samtec for fixturing to quantity only; Required for process breaks) mating to SEAC)

SEAM-RA
Board Mates:
SEAF, SEAF-RA,
SEAFP

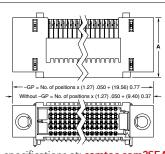







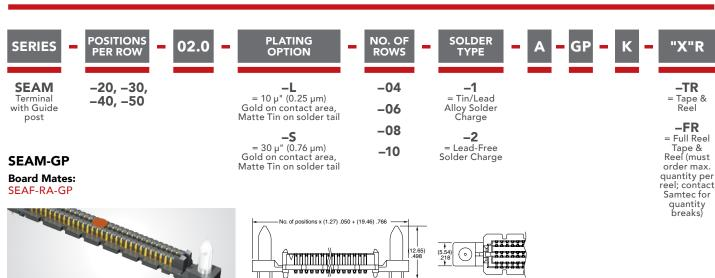
SEAF-RA
Board Mates:
SEAM, SEAMP







View complete specifications at: samtec.com?SEAM-RA & samtec.com?SEAF-RA



View complete specifications at: samtec.com?SEAM

Note: Some lengths, styles and options are non-standard, non-returnable